
# Multi-Asset Insights

June 2024

For professional investors only

Marketing communication



scenarios priced into markets

## Table of contents

Foreword	3
In a nutshell	4
What if 'higher-for-longer' rates were not (that) detrimental to GDP growth?	5
The impact of climate change on long-term asset allocation	9
Important information	14

This commentary provides a high-level overview of the recent economic environment and is for information purposes only. It is a marketing communication and does not constitute investment advice or a recommendation to any reader of this content to buy or sell investments nor should it be regarded as investment research. It has not been prepared in accordance with legal requirements designed to promote the independence of investment research and is not subject to any prohibition on dealing ahead of its dissemination. The views expressed above were held at the time of preparation and are subject to change without notice. Any forecast, projection or target where provided is indicative only and not guaranteed in any way. HSBC Asset Management accepts no liability for any failure to meet such forecast, projection or target.

### **Foreword**



Amidst a strong run in risk assets based on favourable macro scenarios, we examine how scenarios most investors remain unprepared for could come to the fore, and what it means for portfolios.

Welcome to the latest edition of our Multi-Asset Insights series, where we present the findings of our quarterly Strategic Forum.

We have previously discussed the need to protect portfolios against risks not necessarily priced into markets. In this edition of the publication, we take a closer look at a set of longer-term risks for which many portfolios are likely unprepared.

First, we explore the idea that 'higher-for-longer' rates are not as detrimental to economic growth as previously understood and expected. With resilient growth in the US and rebounding growth in Europe in the face of interest rates which remain at their highest levels in over 15 years, the idea is certainly not without merit – even if it is not part of any base case scenario for us. Nonetheless, being prepared for the unexpected typically lies at the heart of success. We analyse the potential implications from alternative economic and market scenarios playing out, such as the absence of a material growth slowdown and elevated interest rates being here to stay.

Looking even further out, we next examine the potential impact of climate change on asset class risks and implications for asset allocations. Of course, unlike most macro variables, looking back at historical relationships between climate change impacts and asset prices offers little value. The cumulative effects of climate change and potential tipping points ahead mean future impacts will be more consequential. Accordingly, we focus on long run relationships between asset price risks and macro variables such as GDP growth and inflation, before considering how climate change may influence those variables in the future, relying on NGFS scenarios.

This second article is a summary version of a more extensive analysis published in the <u>The Journal of Portfolio Management</u>, which we are proud to say reflects the depth of research being conducted within our multi-asset platform and applied to the portfolios we manage.

I trust you will find our research useful in preparing for what may lie ahead.



Jean Charles Bertrand Global CIO, Multi-Asset HSBC Asset Management

#### In a nutshell

# What if 'higher-for-longer' rates were not (that) detrimental to GDP growth?

- Elevated interest rates have been maintained across much of the globe for well over a year. While implemented to slow down economic activity, recent data suggests a nuanced reality.
- We take a thought-provoking stance to challenge prevailing market assumptions, considering a "higher-for-longer" scenario outside of the narrow range of outcomes currently priced into markets.
- Amidst many complications around future growth and inflation trends, today's narrow market focus continues to benefit strategies like FX carry and long equities, but it also means that markets may be underestimating potential volatility and broader economic outcomes.
- Such outcomes create potential for yield curve steepening, either bull or bear, which presents risks but also opportunities for prepared investors.

#### The impact of climate change on long-term asset allocation

- ♦ We examine climate change as a macro phenomenon by nature, expected to have impact at a global level across multiple asset classes.
- ◆ Focusing on the relationship between asset prices and macro variables such as GDP growth and inflation, we consider how climate change may impact those variables in the future.
- In the majority of cases, individual variables themselves may not be too heavily impacted, but there are larger outliers in the case of severe events.
- ◆ Combining these variables into a wider portfolio allocation shows that effects can compound, leading to lower prospective risk-adjusted returns and an optimal portfolio position which is more defensive.



# What if 'higher-for-longer' rates were not (that) detrimental to GDP growth?



The likelihood of expected scenarios coming to fruition are always lower than the odds given by market participants. With this in mind, we take an openminded look at the path of the global economy and implications for markets.



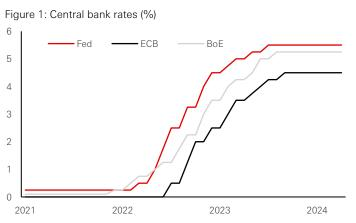
This article uses a thought-provoking stance to challenge prevailing market assumptions – what if higher interest rates over an extended period were not as detrimental to GDP growth as traditionally assumed? This hypothesis considers a "higher-for-longer" scenario, challenging the narrow range of outcomes currently priced into markets. The premise is that market participants often underestimate the breadth of potential economic developments, necessitating an open-minded approach.

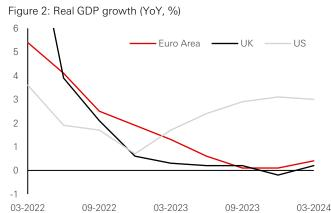


Philippe Declerck Multi-Asset Fund Manager and Head of multi-asset research (Paris)

#### **Growth dynamics**

Over the past 15 months, we have observed lacklustre real GDP growth, particularly in Europe, with the UK and euro area experiencing near-zero or negative growth at times. In contrast, despite the aggressive rate hikes, real GDP growth has shown resilience in the United States. This divergence raises a question of whether we are at an inflection point where GDP growth is now converging towards its potential.

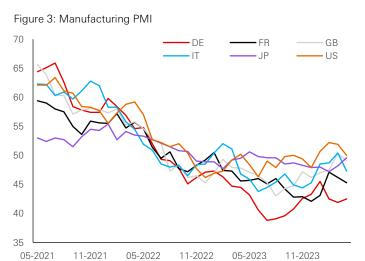


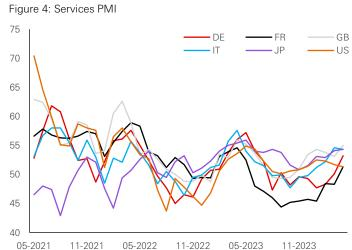


Source: HSBC AM, Bloomberg. Data as of May 2024.

According to estimates from institutions like the Bank of England and the US Congressional Budget Office, potential growth rates are approximately 1.5% for the euro area, slightly higher for the UK, and around 2% for the US. If these estimates hold, it would not be surprising to see US GDP growth decelerate towards these potential levels while Europe and the UK experience a slight uptick.

To this point, manufacturing and services in the eurozone have stopped declining and are showing signs of recovery. Such a recovery challenges the notion that elevated rates continuously drag down economic growth. Instead, it suggests that the initial rate hikes caused a sharp adjustment in marginal activities that were viable only at zero rates, but economies may now be stabilising and even recovering.





Source: HSBC AM, Bloomberg. Data as of May 2024.

This hypothesis aligns with a working paper by the European Central Bank (ECB) in 2023 which projected that the most substantial impact of monetary tightening would be felt that year, with diminishing effects in subsequent years. According to their optimistic models, the largest impact was felt in 2023, with minimal additional drag expected in 2024 and none in 2025. This implies that economies can adapt to higher rates and potentially return to their growth potential without prolonged negative impacts.

#### Adapting to higher rates

Another positive sign of economic adaptation taking place is the resurgence in global trade. Export-oriented economies like Taiwan, South Korea, and Thailand have seen a noticeable uptick in exports, reflecting increased global demand for manufactured goods. Likewise, in Japan, export growth has picked up, partly driven by a weaker yen, while eurozone exports are stabilising after a period of decline. This global trend is mirrored by a rise in commodities indices, indicating solid manufacturing demand.

Year-on-year loan growth from US and European commercial banks demonstrates that the initial negative impact of higher rates on lending may be easing and provides further signs of economic stabilization. Related to this progress, the UK real estate market, previously an area of significant concern, offers another example of revival. The year-on-year change in the value of BoE mortgage approvals has jumped from negative levels throughout last year to 22% at the end of May. This has occurred alongside a rebound in national asking prices, providing a clear indicator of real estate activity picking up.

In the US, developments in the labour market have been key to its resilient growth, with immigration along with increased labour participation rates, particularly among prime-aged women, providing an important boost in labour supply that has supported growing demand and helped contain inflation. Historically low unemployment rates have been slowly rising, while the gap between jobs and workers to fill them has been narrowing from an all-time high, indicating a loosening market today - a trend that is typical of large developed economies, which tend to move slowly outside of crisis periods. The gradual cooling has not reached a level where the Fed feels a need to pre-emptively intervene. And while the job market is cooling, wage growth remains higher than pre-Covid levels and productivity growth has not matched the increase.

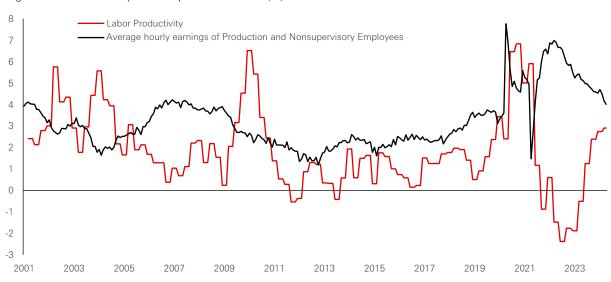


Figure 5: YoY Productivity and Compensation Growth (%)

Source: HSBC AM, Bloomberg. Data as of May 2024.

This failure of productivity growth to keep pace with wage growth poses a critical challenge. Labour compensation has grown substantially, leading to a scenario where nominal incomes are growing, and spending is increasing. This situation creates a sustainable expansion if productivity eventually catches up, but it also poses risks for persistent inflationary pressures.

For the Fed, the situation is complicated. Its policy tools primarily influence borrowing, so do not directly addressing the issue of nominal incomes outpacing productivity. The situation we are left with is one of elevated nominal demand, a tight but loosening labour market, and high (though decreasing) inflation, which does not create a clear impetus for rapid rate cuts. Furthermore, treasury funding needs will continue to place supply pressure on longer duration bonds. All of this points to rates remaining elevated longer, which is not reflected in the current yield curve. The situation is not drastically different in Europe, with inflation still above target as growth picks up.

#### **Market implications**

Current market pricing reflects a narrow range of expectations for future outcomes, with corresponding low implied volatilities across various assets. This complacency could be attributed to a lack of imagination. For instance, the implied odds for Fed Funds rates show a concentrated expectation around a narrow band, with low probabilities assigned to extreme scenarios.

The persistence of an inverted yield curve, particularly the 2-10 year spread, also indicates market scepticism about long-term growth prospects. However, the correlation between Fed Fund rates and the VIX index suggests that higher interest rates could lead to increased equity market volatility.

Today's narrow market focus benefits strategies like FX carry trade and long equities, but it also means that markets are underestimating potential volatility and broader economic outcomes. Furthermore, greater issuance of coupon-bearing securities as part of the US Treasury's financing needs could further influence long-term rates and increase volatility in fixed income markets.

Adding to complexities, the shift in US government financing from global central banks to the global private sector introduces new dynamics. Unlike central banks which typically manage FX reserves without frequent buying and selling based on profit motivations, private investors are more price-sensitive. This could generate higher fixed income volatility as private investors' actions drive market dynamics. Separately, the ongoing accumulation of gold by foreign officials, possibly at the expense of US treasuries, further complicates the outlook for fixed income markets while creating a tailwind for gold.



Figure 6: Foreign holdings of US treasury securities (\$ billion)

Source: HSBC AM, Bloomberg. Data as of May 2024.

#### Strategic considerations

A key question that remains for markets is whether the long end of the rates curve can remain inverted for yet another 6 to 12 months. The pricing of the easing cycle is not only important in the US, but also in Europe, where inflation is coming down, but growth is picking up from very low levels. This environment does not create particular urgency for significant rate cuts by central banks, who predicate their decision on falling demand and inflation pressures, supported by falling commodity prices, which are not being realised.

Given the current economic and market conditions, and broad range of interest rate paths being largely overlooked by market participants, several strategies may be considered. It is hard to argue against following the trend of subdued volatility with positions in equities and FX carry-trades that have been a winning formula. Combining such exposures with cheap protections could hedge against potential market volatility ahead. In this vein, commodities stand to benefit from a pick-up in global goods demand, while gold may continue to benefit from central banks' shift to the asset, from treasuries.

Separately, the potential for yield curve steepening, either bull or bear, may present particular opportunity both in the US and euro area. We've outlined the arguments for mispricing of longer-term versus shorter-term rates today. While the central scenario of steady growth and moderate inflation is certainly plausible, the range of possible outcomes is broader than current market pricing suggests. As quoted from George Soros,

"Markets are constantly in a state of uncertainty and flux and money is made by discounting the obvious and betting on the unexpected".

# The impact of climate change on long-term asset allocation



Given the potential magnitude of the impact of climate change on the global economy, we recently conducted research into broad portfolio implications for long-term investors. Here, we recap some of the main findings and conclusions.



**Nicholas McLoughlin**Global Head of Multi-Asset
Research

**Stephane Mesnard** Global Head of ESG Multi-Asset

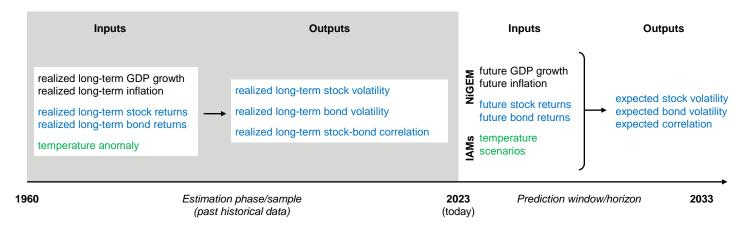
#### A top down, forward-looking approach

The majority of academic studies linking investment decisions and ESG considerations have been performed at a granular scale, comparing the impact of sustainability at a corporate entity level. Climate change is however a macro phenomenon by nature, expected to have impact at a global level across multiple asset classes.

What's more, climate change is expected to play a larger role in financial outcomes going forward, whereas there is limited evidence of a strong relationship looking back at history. This exacts a change in the way we can link the two topics: it is not enough to simply look back in time at the correlation between climate change and asset prices and expect this to be a reliable guide to future outcomes. The potential for climate 'tipping points' indicates a more nuanced approach is needed for climate studies in the context of portfolio outcomes.

To avoid this critique, we focus instead on the relationship between asset price risks and macro variables such as GDP growth and inflation, before considering how climate change may impact those variables in the future. The inter-linkage between macro fundamentals and asset prices is likely to be a repeatable process, and one for which we have extensive long run data to investigate relationships.

Figure 1: Schematic of the approach



Source: HSBC Asset Management, June 2024.

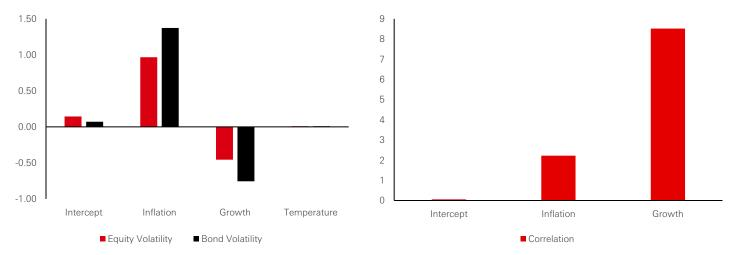
#### Key portfolio building blocks

Our study concentrates on the three major components of risk to a typical multi-asset portfolio:

- 1. Equity volatility
- 2. Bond volatility
- 3. Equity-bond correlation

We relate these variables to macro variables by a series of regressions, preferring the simplicity and transparency of the approach to alternative specifications such as vector autoregressive models or theoretical asset pricing models. The charts below show the regression coefficients from selected models.

Figure 2: Regressions coefficients



Past performance is no guarantee of future returns. Source: HSBC AM, February 2024.

Although the size of coefficients does not tell a full picture, each variable is significant at a 1% level with adjusted model R2's above 0.6.

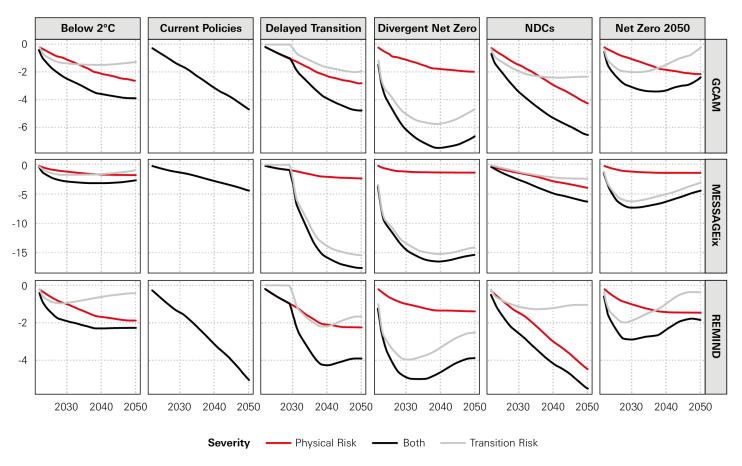
We can see that a rise in inflation increases asset price risk, whilst the same is true of declining growth rates. An increase in temperature has historically had a positive link to risk, however as mentioned earlier this is not the primary channel for climate change impact within the framework.

Equity-bond correlation has been seen to have a positive link to inflation and growth, the former relationship having strong academic support and being visible in the post-covid market experience.

#### Forward-looking predictions

Having established relationships between macro and portfolio variables, we can use forward-looking, 'climate aware' projections for macro variables to see what impact these have on risk estimates. To do this, we leverage Phase 3 outputs from the National Institute Global Econometric Model (NiGEM) – a large scale economic model which produces climate-based estimates for growth and inflation under a variety of climate models, scenarios and severities developed by the Network for Greening the Financial System (NGFS). These are complimented with temperature scenarios from the International Panel on Climate Change (IPCC). The figure below shows a sample of these outputs for GDP growth under various scenarios relative to a baseline scenario. The figures are shown as a percentage adjustment, meaning a -10% adjustment to a baseline of 2.2% results in a 2% growth outcome.





Source: HSBC Asset Management, February 2024. Notes: We plot the time-series of correction for GDP growth implied by climate models, scenarios, and severities compared with the baseline situation (in %). The values are in percentages of adjustment to the baseline growth value. For the period 2023–2033, it is equal to +2.2%.

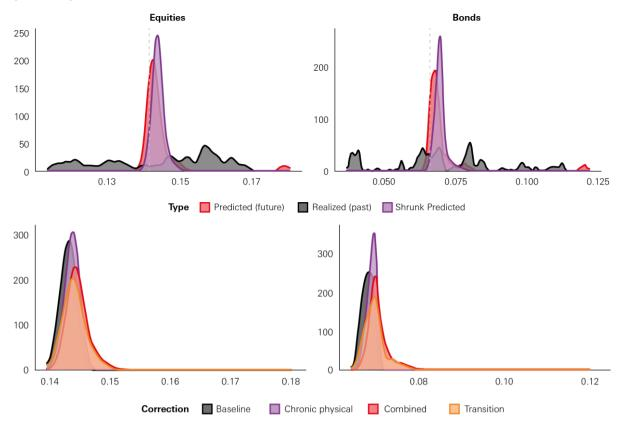
Armed with these scenarios and the results of our modelling, we can plot a distribution of outcomes for our variables of interest. We deploy a shrinkage between prior historical values and our new estimates to produce a distribution of future outcomes.

In the upper panels of figure 3, we illustrate the difference between past realized and future predicted volatility. For equities, historical volatility has ranged from 11% to 17% with an average of 14.5%, whereas our forecasts lie mostly between 14% and 15%, with thin tails around 18%. Similar conclusions hold for bonds as well.

One important takeaway from these figures is that both asset classes see a very similar pattern in the shift of their risk; a minority of scenarios predict lower volatility, whilst the majority of them indicate marginally larger risks. A very small proportion of cases imply much larger risks.

In the lower panels of the same figure, we show the distribution of predicted volatility, but conditional on the severity of climate scenarios. As the severity increases from baseline to combined (physical plus transition risk), the distribution slowly shifts to the right and the average risk increases, as one would expect.

Figure 4: Long-term volatility prediction

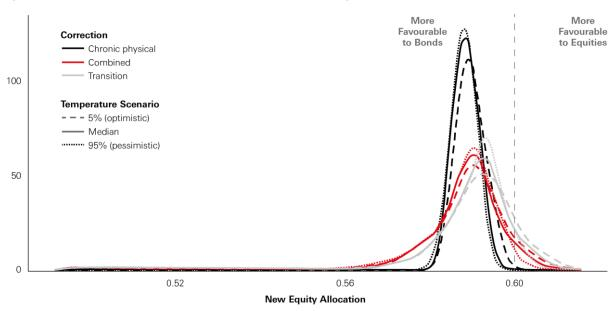


Source: HSBC Asset Management, February 2024.

#### Portfolio implications

One of the main objectives of the paper is to examine the impact of these climate aware variables on portfolio asset allocations. To do this, we start from a baseline 60% equity 40% bond portfolio and examine how the portfolio allocation shifts in light of this new climate awareness.

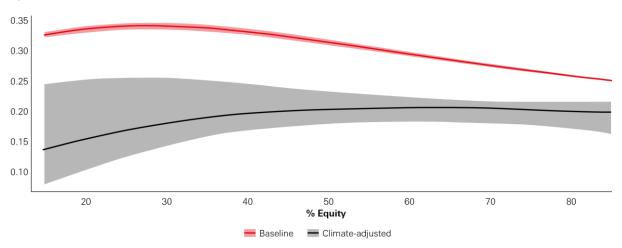
Figure 5: Climate-based adjustment to the 60/40 allocation, without long-term returns



Source: HSBC Asset Management, February 2024.

We can see that given updates to a portfolio's risk model, the asset allocations shifts to a more 'defensive' stance, with bonds favoured over equities. This is due to the increase in risk anticipated by climate concerns. Finally, we extend the framework to introduce returns which are impacted by climate (generated by the National Institute Global Econometric Model) and compare the Sharpe ratios of portfolios before and after adjustment.

Figure 6: Projected risk-adjusted performance



Source: HSBC Asset Management, February 2024. For expected returns, to remain consistent with climate-driven estimates, we pursue an exercise that takes as inputs the long-term returns generated by the NiGEM model (Phase 3). This is an arbitrary choice and serves only as illustration of the flexibility of our approach. We do not attest to their predictive power or accuracy, which is outside the scope of this article.

Here, we can see a clear deterioration in portfolio properties once the capital market assumptions embed a degree of climate awareness. This is the prospective challenge for asset allocators; in efficient frontier terms, most portfolios are likely to see a shift down (lower returns) and to the right (higher risk) in the face of climate concerns.

#### Conclusion

The impact of climate change on financial outcomes is a key concern for long term investors. In this research, we have sought to quantify the potential impact for multi-asset investors via their main portfolio building blocks. We can see that although in the majority of cases, individual variables themselves may not be too heavily impacted, there are still larger outliers in the case of severe events. Furthermore, combining these variables into a wider portfolio allocation shows that effects can compound, leading to lower prospective risk-adjusted returns and an optimal portfolio position which is more defensive.

For further analysis and portfolio considerations, please refer to our full research article published in the 2024 Multi-Asset Special Issue of The Journal of Portfolio Management



# Important information

For Professional Clients and intermediaries within countries and territories set out below; and for Institutional Investors and Financial Advisors in the US. This document should not be distributed to or relied upon by Retail clients/investors.

The value of investments and the income from them can go down as well as up and investors may not get back the amount originally invested. The performance figures contained in this document relate to past performance, which should not be seen as an indication of future returns. Future returns will depend, inter alia, on market conditions, investment manager's skill, risk level and fees. Where overseas investments are held the rate of currency exchange may cause the value of such investments to go down as well as up. Investments in emerging markets are by their nature higher risk and potentially more volatile than those inherent in some established markets. Economies in Emerging Markets generally are heavily dependent upon international trade and, accordingly, have been and may continue to be affected adversely by trade barriers, exchange controls, managed adjustments in relative currency values and other protectionist measures imposed or negotiated by the countries and territories with which they trade. These economies also have been and may continue to be affected adversely by economic conditions in the countries and territories in which they trade.

The contents of this document may not be reproduced or further distributed to any person or entity, whether in whole or in part, for any purpose. All non-authorised reproduction or use of this document will be the responsibility of the user and may lead to legal proceedings. The material contained in this document is for general information purposes only and does not constitute advice or a recommendation to buy or sell investments. Some of the statements contained in this document may be considered forward looking statements which provide current expectations or forecasts of future events. Such forward looking statements are not guarantees of future performance or events and involve risks and uncertainties. Actual results may differ materially from those described in such forward-looking statements as a result of various factors. We do not undertake any obligation to update the forward-looking statements contained herein, or to update the reasons why actual results could differ from those projected in the forward-looking statements. This document has no contractual value and is not by any means intended as a solicitation, nor a recommendation for the purchase or sale of any financial instrument in any jurisdiction in which such an offer is not lawful. The views and opinions expressed herein are those of HSBC Asset Management at the time of preparation, and are subject to change at any time. These views may not necessarily indicate current portfolios' composition. Individual portfolios managed by HSBC Asset Management primarily reflect individual clients' objectives, risk preferences, time horizon, and market liquidity. Foreign and emerging markets. Investments in foreign markets involve risks such as currency rate fluctuations, potential differences in accounting and taxation policies, as well as possible political, economic, and market risks. These risks are heightened for investments in emerging markets which are also subject to greater illiquidity and volatility than developed foreign markets. This commentary is for information purposes only. It is a marketing communication and does not constitute investment advice or a recommendation to any reader of this content to buy or sell investments nor should it be regarded as investment research. It has not been prepared in accordance with legal requirements designed to promote the independence of investment research and is not subject to any prohibition on dealing ahead of its dissemination. This document is not contractually binding nor are we required to provide this to you by any legislative provision.

All data from HSBC Asset Management unless otherwise specified. Any third party information has been obtained from sources we believe to be reliable, but which we have not independently verified.

HSBC Asset Management is the brand name for the asset management business of HSBC Group, which includes the investment activities that may be provided through our local regulated entities. HSBC Asset Management is a group of companies in many countries and territories throughout the world that are engaged in investment advisory and fund management activities, which are ultimately owned by HSBC Holdings Plc. (HSBC Group). The above communication is distributed by the following entities:

- in Argentina by HSBC Global Asset Management Argentina S.A., Sociedad Gerente de Fondos Comunes de Inversión, Agente de administración de productos de inversión colectiva de FCI N°1;
- in Australia, this document is issued by HSBC Bank Australia Limited ABN 48 006 434 162, AFSL 232595, for HSBC Global Asset Management (Hong Kong) Limited ARBN 132 834 149 and HSBC Global Asset Management (UK) Limited ARBN 633 929 718. This document is for institutional investors only, and is not available for distribution to retail clients (as defined under the Corporations Act). HSBC Global Asset Management (Hong Kong) Limited and HSBC Global Asset Management (UK) Limited are exempt from the requirement to hold an Australian financial services license under the Corporations Act in respect of the financial services they provide. HSBC Global Asset Management (Hong Kong) Limited is regulated by the Securities and Futures Commission of Hong Kong under the Hong Kong laws, which differ from Australian laws. HSBC Global Asset Management (UK) Limited is regulated by the Financial Conduct Authority of the United Kingdom and, for the avoidance of doubt, includes the Financial Services Authority of the United Kingdom as it was previously known before 1 April 2013, under the laws of the United Kingdom, which differ from Australian laws;
- in Bermuda by HSBC Global Asset Management (Bermuda) Limited, of 37 Front Street, Hamilton, Bermuda which is licensed to conduct investment business by the Bermuda Monetary Authority;
- in Chile: Operations by HSBC's headquarters or other offices of this bank located abroad are not subject to Chilean inspections or regulations and are not covered by warranty of the Chilean state. Further information may be obtained about the state guarantee to deposits at your bank or on www.sbif.cl;
- in Colombia: HSBC Bank USA NA has an authorized representative by the Superintendencia Financiera
  de Colombia (SFC) whereby its activities conform to the General Legal Financial System. SFC has not
  reviewed the information provided to the investor. This document is for the exclusive use of
  institutional investors in Colombia and is not for public distribution;

Follow us on:

LinkedIn:

**HSBC Asset Management** 

Website:

assetmanagement.hsbc.com

- in Finland, Norway, Denmark and Sweden by HSBC Global Asset Management (France), a Portfolio Management Company authorised by the French regulatory authority AMF (no. GP99026) and through the Stockholm branch of HSBC Global Asset Management (France), regulated by the Swedish Financial Supervisory Authority (Finansinspektionen);
- in France, Belgium, Netherlands, Luxembourg, Portugal, Greece by HSBC Global Asset Management (France), a Portfolio Management Company authorised by the French regulatory authority AMF (no. GP99026);
- in Germany by HSBC Global Asset Management (Deutschland) GmbH which is regulated by BaFin (German clients) respective by the Austrian Financial Market Supervision FMA (Austrian clients);
- in Hong Kong by HSBC Global Asset Management (Hong Kong) Limited, which is regulated by the Securities and Futures Commission. This video/content has not be reviewed by the Securities and Futures Commission;
- in India by HSBC Asset Management (India) Pvt Ltd. which is regulated by the Securities and Exchange Board of India;
- in Italy and Spain by HSBC Global Asset Management (France), a Portfolio Management Company authorised by the French regulatory authority AMF (no. GP99026) and through the Italian and Spanish branches of HSBC Global Asset Management (France), regulated respectively by Banca d'Italia and Commissione Nazionale per le Società e la Borsa (Consob) in Italy, and the Comisión Nacional del Mercado de Valores (CNMV) in Spain;
- in Malta by HSBC Global Asset Management (Malta) Limited which is regulated and licensed to conduct Investment Services by the Malta Financial Services Authority under the Investment Services Act;
- in Mexico by HSBC Global Asset Management (Mexico), SA de CV, Sociedad Operadora de Fondos de Inversión, Grupo Financiero HSBC which is regulated by Comisión Nacional Bancaria y de Valores;
- in the United Arab Emirates, Qatar, Bahrain & Kuwait by HSBC Global Asset Management MENA, a unit within HSBC Bank Middle East Limited, U.A.E Branch, PO Box 66 Dubai, UAE, regulated by the Central Bank of the U.A.E. and the Securities and Commodities Authority in the UAE under SCA license number 602004 for the purpose of this promotion and lead regulated by the Dubai Financial Services Authority. HSBC Bank Middle East Limited is a member of the HSBC Group and HSBC Global Asset Management MENA are marketing the relevant product only in a sub-distributing capacity on a principal-to-principal basis. HSBC Global Asset Management MENA may not be licensed under the laws of the recipient's country of residence and therefore may not be subject to supervision of the local regulator in the recipient's country of residence. One of more of the products and services of the manufacturer may not have been approved by or registered with the local regulator and the assets may be booked outside of the recipient's country of residence.
- in Peru: HSBC Bank USA NA has an authorized representative by the Superintendencia de Banca y
  Seguros in Perú whereby its activities conform to the General Legal Financial System Law No. 26702.
  Funds have not been registered before the Superintendencia del Mercado de Valores (SMV) and are
  being placed by means of a private offer. SMV has not reviewed the information provided to the
  investor. This document is for the exclusive use of institutional investors in Perú and is not for public
  distribution;
- in Singapore by HSBC Global Asset Management (Singapore) Limited, which is regulated by the Monetary Authority of Singapore. The content in the document/video has not been reviewed by the Monetary Authority of Singapore;
- in Switzerland by HSBC Global Asset Management (Switzerland) AG. This document is intended for professional investor use only. For opting in and opting out according to FinSA, please refer to our website; if you wish to change your client categorization, please inform us. HSBC Global Asset Management (Switzerland) AG having its registered office at Gartenstrasse 26, PO Box, CH-8002 Zurich has a licence as an asset manager of collective investment schemes and as a representative of foreign collective investment schemes. Disputes regarding legal claims between the Client and HSBC Global Asset Management (Switzerland) AG can be settled by an ombudsman in mediation proceedings. HSBC Global Asset Management (Switzerland) AG is affiliated to the ombudsman FINOS having its registered address at Talstrasse 20, 8001 Zurich. There are general risks associated with financial instruments, please refer to the Swiss Banking Association ("SBA") Brochure "Risks Involved in Trading in Financial Instruments":
- in Taiwan by HSBC Global Asset Management (Taiwan) Limited which is regulated by the Financial Supervisory Commission R.O.C. (Taiwan);
- in the UK by HSBC Global Asset Management (UK) Limited, which is authorised and regulated by the Financial Conduct Authority;
- and in the US by HSBC Global Asset Management (USA) Inc. which is an investment adviser registered with the US Securities and Exchange Commission.
- In Uruguay, operations by HSBC's headquarters or other offices of this bank located abroad are not subject to Uruguayan inspections or regulations and are not covered by warranty of the Uruguayan state. Further information may be obtained about the state guarantee to deposits at your bank or on www.bcu.gub.uy.

#### NOT FDIC INSURED ♦ NO BANK GUARANTEE ♦ MAY LOSE VALUE

Copyright © HSBC Global Asset Management Limited 2024. All rights reserved. No part of this publication may be reproduced, stored in a retrieval system, or transmitted, on any form or by any means, electronic, mechanical, photocopying, recording, or otherwise, without the prior written permission of HSBC Global Asset Management Limited.Content ID: D020421 Exp: 31/05/25.

Follow us on:

LinkedIn:

**HSBC Asset Management** 

Website:

assetmanagement.hsbc.com